# BikeGarage XL<sup>™</sup> | Bike Shelter - Locking

# SPECIFICATIONS

**The BikeGarage XL** is a weather-proof and theft resistant bike shelter that's ideal for E-Bike and standard bike storage. Like our slim BikeGarage, it's prefabricated in anodized aluminum with a steel overhead door that rolls up and down with a light touch, and a polycarbonate barrel roof that lets in daylight. For security, a metal hasp accommodates heavy-duty, mechanical or wireless padlocks that can be operated and monitored with a cell phone app. Choose from wire mesh, tempered glass, or solid Endurex wall panels.

- Class 1 Bike Shelter: Full enclosed, locking, weatherproof
- 3 Wall Styles
- Capacity- 8 Bikes or E-Bikes
- Quick Assembly
- Rustproof
- Geokey App Based Padlock Not Included
- New Now available with Solar Cell Phone / Laptop Charger



BikeGarage XL with Silver Endurex Panels

BikeGarage XL with Tempered Glass Panels

## **GENERAL INFORMATION**

**Frame:** 6063-T52 Alloy Aluminum fabricated with Integrated Water Drainage

Finish: Anodized Dark Bronze or Clear (Silver)

#### Roof Styles/Materials:

HIP ROOF: 6 mm Twinwall Polycarbonate, UV Coated or Standing Seam Aluminum GABLE ROOF: 6 mm Twinwall Polycarbonate, UV Coated or Standing Seam Aluminum BARREL ROOF: 6 mm Twinwall Polycarbonate, UV Coated

Wall Panels: Tempered Glass, Endurax 300, Silver or Black or Stainless-Steel Wire Mesh, 2" Sq. Grid

## Roll-Up Door: 12' L x 7' H

Silver Galvalume<sup>®</sup> (55% Al-Zn alloy coated)

**Security:** Mechanical Padlock or GioLock – not included **Installation:** Anchor securely to level concrete pad

**Bike Racks:** 4 U-Racks – included


# DIMENSIONS/CAPACITY

BikeGarage XL™	Length	Width	Height	E-Bikes or Bikes
w/4 U-Rack Bike Racks	13' 9"	7' 5"	11'	8
Custom Sizes Available				

## VIEWS

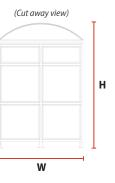








ISOMETRIC





**973-614-1800** 3 Grunwald Street, Clifton, NJ 07013 staff@handi-hut.com www.handi-hut.com

# BikeGarage XL<sup>™</sup> | Bike Shelter - Locking

## SPECIFICATIONS







BikeGarage XL with Black Endurex Panels

BikeGarage XL with Stainless Steel Wire Mesh Panels

BikeGarage XL with Tempered Glass

## **OPTIONS/ACCESSORIES**

- Bottom Enclosure Panels
- Custom Branding, Graphics and Signage
- Solar Lighting
- Solar Cell Phone / Laptop Charger
- Public Bike Repair Accessories
- Powder Coating in RAL or Custom Colors
- GeoKey App Based Padlock

## **FRAME FINISHES**

Anodized Aluminum, 6063-T52 Alloy (Standard)

Dark Bronze Clear (Silver)

Powder Coating Available Upon Request (additional cost)

## **BOTTOM ENCLOSURE PANELS**



Aluminum panels inset at toe kick, inhibit debris, leaves and snow from entering shelter. Helps to minimize maintenance. Color may vary from frame.

## **OVERHEAD ROLL UP DOOR**

#### **Optional Colors Available**



#### ROOF





#### 6mm Twinwall Polycarbonate, UV Coated



Translucent sheets with ribbed core. Impact resistant and light weight. White (45% Light Transmission) Bronze Tint (45% Light Transmission) Clear (80% Light Transmission)

#### Standing Seam Aluminum / Roof: HIP | GABLE



Finished aluminum panels with ribbed profile are exceptionally durable, Rustproof, fade resistant and easy to maintain. Colors available.


## WALL PANELS

#### Endurex 300



Features Aluminum on both sides of a solid thermoplastic core. Endurex 300 combines all the best features of moisture and impact resistance with excellent rigidity. Black or Silver

#### 1/4" Tempered Glass, Clear



#### **Standard version** Tempered glass is stronger and safer than regular

glass. It is also shatterproof.

#### 3/16" Stainless Steel Wire Mesh



**Bike Cage version** Stainless steel wire mesh for indoor/outdoor use is durable and attractive. 2" square grid for a

#### is durable and attractive. 2" squa contemporary look.